

REFLECTS FISCAL YEAR 2018-19

# The Economic Value of **Thompson Rivers University** to British Columbia

### **ECONOMIC IMPACT ANALYSIS**

🛊 = 100 jobs

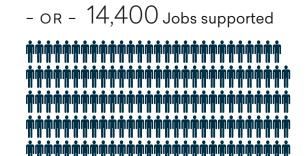
out of every jobs in British Columbia is supported by the activities of TRU and its students.

### Alumni impact

Impact of the increased earnings of TRU alumni and the businesses they work for

\$1.2 billion Added income

enough to buy 1,/88 houses in British Columbia



**TRU TOTAL ANNUAL** PROVINCIAL IMPACT

> \$1.5 billion Added income

> > - OR -

17,437 Jobs supported

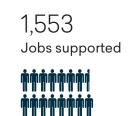


#### Operations spending impact

Impact of annual payroll and other spending

\$160.7 million Added income

enough to buy 4,143 new cars



- OR -

## Student spending impact

Impact of the daily spending of TRU students attracted to or retained in the region

\$99.7 million

Added income

enough to buy 8,/15 families\* a year's worth of groceries - OR -

1,484 Jobs supported

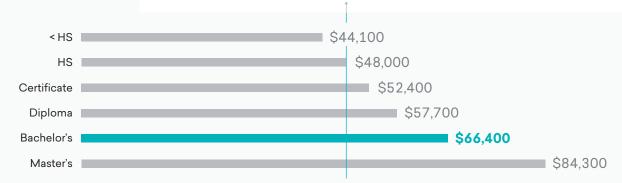


\* family of four



#### **INVESTMENT ANALYSIS**

The average bachelor's degree graduate from Thompson Rivers University will see an increase in earnings of \$18,400 each year compared to someone with a high school diploma working in British Columbia.





26,070 Credit Students

About Thompson

British Columbia

Rivers University in



2,517 Non-Credit Students



1,263 FTE Employees



every



Students gain \$1.50

in lifetime

earnings





Taxpayers gain



in added tax revenue and public sector savings





Society gains S4.30

in added provincial revenue and social savings

